# EFFICIENCY ANALYSIS OF CONTAINER PORTS IN THE MIDDLE EASTERN REGION

# EBRAHIM SHARAF ABDULRAHMAN AL-MAWSHEKI

A thesis submitted in fulfilment of the requirements for the award of the degree of Doctor of Philosophy (Transportation Planning)

> Faculty of Built Environment Universiti Teknologi Malaysia

> > FEBRUARY 2017

This research work specially dedicated to my dearest parents, dearest brothers and sisters, my beloved wife, and loving children.

#### ACKNOWLEDGEMENT

Many thanks and deep gratitude goes to Allah the almighty who gave me the will, courage and means for this endeavour. Without his grace and mercy, it would have been impossible to accomplish the task of writing this thesis.

My heartfelt gratitude goes to my indefatigable supervisor, the source of my inspiration, Assoc. Prof. Dr. Muhammad Zaly Shah Bin Muhammad Hussein, whose guidance, tolerance, motivation, friendship and understanding in all situations ensured my smooth sailing. This thesis would not have been the same as presented here without his great and continued supervision.

My sincere appreciation goes to entire members of staff of Faculty of Built Environment for their assistance at all times. I also appreciate the companionship of all my research colleagues and friends in UTM.

My gratitude and prayers also goes to my parents whose training, discipline and prayers made me who I am today. I also particularly appreciated the patience, tolerance and understanding of my darling wife and my lovely children throughout this period. This thesis was because of their sacrifice and patience.

Lastly, I would say Alhamdullilah for everything.

#### ABSTRACT

More than 80 percent of merchandise traded by volume is seaborne. Consequently, container ports become the most important gateways for international trade, which constitute a key element for increasing trade and economic growth rate of countries. Therefore, improving container ports efficiency is critical as it could boost a country's competitiveness and economy. In this context, an increasing number of studies have been conducted on improving the efficiency of container ports. However, most of these studies have focused on measuring efficiency using operational variables. Little attention has been given to exogenous factors that could influence container ports efficiency. Consequently, the knowledge on the relationship between operational efficiency and these exogenous factors is limited. Also, most of these studies focused on container ports in developed countries, while none so far has examined the influence of exogenous factors on the efficiency of container ports in developing countries such as the Middle Eastern region. This research, therefore, aims to determine and evaluate the influence of exogenous factors on the efficiency of container ports in the Middle East region. Two-stage methodological approach was used. First, Data Envelopment Analysis (DEA) measures the technical efficiency of 12 container ports in the Middle Eastern region. Second, Ordinary Least Squares (OLS) regression examines the effect of exogenous factors on the technical efficiency derived from the first stage. MATLAB R2013a software validated by DEA frontier with Excel solver was used to measure the technical efficiency in the first stage. Then, SPSS software was used to identify the significant and nonsignificant factors in the second stage. Findings revealed that, from 12 container ports, only 3 (25%) container ports were efficient, while the remaining 9 (75%) were inefficient. Furthermore, result showed that the value of  $R^2$  for the OLS was 0.652, which suggests that the model is good as 65.2% of the variance in the dependent variable (container port efficiency) was explained by the regression model. In addition, the F-test indicates that the model as a whole significantly improved the ability to predict the outcome variable (p = 0.031 < 0.05). The result further showed that liner shipping connectivity is the only factor making a significant contribution to the prediction of the efficiency of container ports, while other factors were insignificant. The results showed that majority of container ports in the Middle Eastern region do not use the available resources to achieve maximum efficiency. This research concluded that the container ports authority should conduct yearly efficiency evaluation to compete globally, improve resources utilisation, and enhance their local economy. Also, any evaluation of efficiency should consider the effect of exogenous factors.

#### ABSTRAK

Lebih daripada 80 peratus perdagangan barangan mengikut isipadu adalah melalui laut. Sehubungan itu, pelabuhan kontena menjadi pintu masuk terpenting perdagangan antarabangsa, yang merupakan elemen utama meningkatkan perdagangan dan kadar pertumbuhan ekonomi negara. Oleh itu, meningkatkan kecekapan pelabuhan kontena adalah kritikal kerana ia dapat meningkatkan daya saing dan ekonomi sesebuah negara. Dalam konteks ini, semakin banyak kajian dijalankan untuk meningkatkan kecekapan pelabuhan kontena. Namun, kebanyakan kajian memberi fokus kepada pengukuran kecekapan menggunakan pembolehubah operasi. Kurang perhatian diberikan kepada faktor luaran yang dapat mempengaruhi kecekapan pelabuhan kontena. Akibatnya, pengetahuan mengenai perkaitan diantara kecekapan operasi dan faktor luaran adalah terhad. Kebanyakan kajian ini juga memfokuskan kepada pelabuhan kontena di negara-negara maju, sementara tiada kajian setakat ini yang mengkaji pengaruh faktor luaran terhadap kecekapan pelabuhan kontena di negara-negara membangun seperti negara rantau Timur Tengah. Oleh itu, kajian ini bertujuan menentukan dan menilai pengaruh faktor luaran terhadap kecekapan pelabuhan kontena di rantau Timur Tengah. Pendekatan metodologi dua peringkat digunakan. Pertama, Analisa Penyampulan Data (DEA) mengukur kecekapan teknikal 12 pelabuhan kontena di rantau Timur Tengah. Kedua, regresi Ordinary Least Squares (OLS) mengkaji kesan faktor luaran terhadap kecekapan teknikal yang diperolehi daripada peringkat pertama. Perisian MATLAB R2013a yang ditentusahkan oleh DEA Frontier dengan Excel Solver digunakan untuk mengukur kecekapan teknikal di peringkat pertama. Kemudian, perisian SPSS digunakan untuk menentukan faktor signifikan dan tidak signifikan di peringkat kedua. Dapatan kajian menunjukkan, dari 12 pelabuhan kontena, hanya 3 (25%) pelabuhan kontena adalah cekap, sementara baki 9 (75%) adalah tidak cekap. Keputusan juga menunjukkan nilai  $R^2$  untuk OLS adalah 0.652, mencadangkan model ini adalah baik kerana 65.2% daripada varian dalam pembolehubah bersandar (kecekapan pelabuhan kontena) dapat dijelaskan oleh model regresi. Tambahan, ujian F menunjukkan model secara keseluruhannya dapat memperbaiki keupayaan meramal pembolehubah hasilan dengan signifikan (p = 0.031 < 0.05). Keputusan ini seterusnya menunjukkan kesinambungan perkapalan liner adalah satu-satunya faktor penyumbang yang signifikan dalam meramalkan kecekapan pelabuhan kontena, manakala faktor-faktor lain adalah tidak signifikan. Keputusan menunjukkan majoriti pelabuhan kontena di rantau Timur Tengah tidak menggunakan sumber yang ada untuk mencapai kecekapan maksimum. Kajian ini merumuskan bahawa pihak berkuasa pelabuhan kontena perlu menjalankan penilaian kecekapan tahunan untuk bersaing di peringkat global, menambahbaik penggunaan sumber, dan meningkatkan ekonomi tempatan mereka. Juga, sebarang penilaian kecekapan perlu mengambil kira kesan faktor-faktor luaran.

# **TABLE OF CONTENTS**

CHAPTER			TITLE	PAGE
	DEC	LARAT	ION	ii
	DED	ICATIC	DN	iii
	ACK	NOWL	EDGMENT	iv
	ABS	ГRACT		v
	ABS	ГRAK		vi
	TAB	LE OF	CONTENTS	vii
	LIST	OF TA	BLES	xii
	LIST	OF FIG	GURES	xiv
	LIST	OF AB	BREVIATIONS	xvi
1	INTR	RODUC	TION	1
	1.1	Introd	uction	1
		1.1.1	Container Port Industry	1
		1.1.2	Importance of Container Port's Efficiency	4
		1.1.3	Importance of the Middle Eastern Region in the Maritime Sector	e 7
	1.2	Proble	em Statement	10
	1.3	Resear	rch Aim and Objectives	11
	1.4	Resear	rch Questions	11
	1.5	Resear	rch Scope	12
	1.6	Resear	rch Methodology	12
	1.7	Resear	rch Significance	13
	1.8	Resear	rch Limitation	14
	1.9	Thesis	Organization	14

LITE	RATU	RE REVIEW	18
2.1	Introdu	uction	18
2.2	Config	gurations and Operations of Container Port	20
	2.2.1	Structure of Ports	20
	2.2.2	Container Port Configurations and Handling	
		System	23
		2.2.2.1 Quay Crane Configuration and Technology	24
		2.2.2.2 Yard Configuration and Handling System	26
2.3	Perfor	mance, Productivity and Efficiency	27
	2.3.1	Port Productivity	29
	2.3.2	Port Efficiency	30
		2.3.2.1 Technical Efficiency	31
		2.3.2.2 Allocative Efficiency	32
		2.3.2.3 Economic Efficiency	33
2.4	Efficie	ency Analysis of Ports in Existing Literature	34
	2.4.1	Objectives of the Existing Literature	40
	2.4.2	Methods used for Measuring Efficiency in the	
		Existing Literature	45
		2.4.2.1 First stage: Frontier Approaches to Technical Efficiency Measurement: DEA versus SFA	45
		2.4.2.2 Application of DEA and SFA to Ports Sector	48
		2.4.2.3 Second Stage: Regression Approaches to Determinants of Ports Efficiency	51
	2.4.3	Geographical Concentration of Samples Selected in the Existing Literature	54
	2.4.4	Efficiency of Middle East Region's Ports in	
		Existing Literature	56
	2.4.5	Type of Data	58
	2.4.6	Variables Specification Used in the Existing Literature	60
		2.4.6.1 Physical and Monetary Input Variables	61
		2.4.6.2 Output Variable	65
	2.4.7	Exogenous Factors Influencing Container Port Efficiency	68

2

viii

		2.4.7.1 Results on the Influence of Exogenous Factors in the Existing Literature	71
		2.4.7.2 Selected Exogenous Factors	77
2.5	Hybric	d DEA and OLS Approach	85
	2.5.1	Data Envelopment Analysis (DEA)	85
		2.5.1.1 Introduction to DEA	85
		2.5.1.2 The Fundamental Concept in DEA and CCR Model	86
	2.5.2	Ordinary Least Squares (OLS)	88
2.6	Summ	ary	92
RES	EARCH	METHODOLOGY	95
3.1	Introd	uction	95
3.2	Scope	of the Research	95
3.3	Metho	dology Design	96
3.4	Variat	bles and Data Specifications	98
	3.4.1	Definition of Technical Variables	99
	3.4.2	Definition of Exogenous Factors	101
	3.4.3	Data Collection	103
	3.4.4	Data Reliability	104
3.5	Sampl	ing Frame	105
3.6	Measu	rements Methods	107
	3.6.1	First Stage: Data Envelopment Analysis	107
		3.6.1.1 Prior to DEA Analysis	108
		3.6.1.2 DEA-CCRI Model	111
	3.6.2	Second Stage: Ordinary Least Squares	114
		3.6.2.1 Regression Model	114
		3.6.2.2 Sample Size in Regression	116
		3.6.2.3 Assumptions of Regression	117
		3.6.2.4 Goodness of Fit for Linear Regression Model: $R$ and $R^2$	123
		3.6.2.5 Significance of Factors: T- test	123
3.7	Analy	tical Methods	125
3.8	Summ	ary	125

DEA	-CCRI	RESULTS AND INTERPRETATION	127
4.1	Introd	uction	127
4.2		Stage: Estimating Technical Efficiency under Approach	128
	4.2.1	Checking Assumptions of DEA	131
		4.2.1.1 Questions before Proceeding to DEA Analysis	131
		4.2.1.2 Isotonicity, Positivity and Homogeneity	131
	4.2.2	Container Ports Efficiency	133
		4.2.2.1 The Relative Technical Efficiency of Container Ports	134
		4.2.2.2 Benchmarks	137
		4.2.2.3 Return to Scale	138
		4.2.2.4 Efficiency and Scale of Production	139
		4.2.2.5 Efficiency and Size of Container Port	141
		4.2.2.6 Efficiency and Ownership	142
4.3	The E	fficient Container Ports	144
	4.3.1	Jebel Ali Container Port	144
	4.3.2	Salalah Container Port	145
	4.3.3	Beirut Container Port	146
4.4		lines on How to Improve the Inefficient iner Ports	147
4.5	Summ	hary	15(
OLS	REGRI	ESSION RESULTS AND INTERPRETATION	152
5.1	Introd	uction	152
5.2		d Stage: The Effect of Exogenous Factors on ency using OLS Regression	154
	5.2.1	Checking Assumptions of Regression	155
		5.2.1.1 Assessing the Regression Model: Diagnostics	156
		5.2.1.2 Assessing the Regression Model: Generalization	157
	5.2.2	Interpreting the Result of Multiple Regression	163
		5.2.2.1 Descriptive Analysis	164

4

5

		5.2.2.2 Summary of Model: Assessing the Goodness of Fit	166
		5.2.2.3 Model Parameters: Evaluating each of the Independent Factors	168
	5.2.3	Impact of Exogenous Factors on Efficiency of Container Port	172
		5.2.3.1 Efficiency and Liner Shipping Connectivity	172
		5.2.3.2 Determinants of Liner Shipping Connectivity	176
		5.2.3.3 Efficiency and Efficiency of Customs and Border Procedures	179
		5.2.3.4 Efficiency and Trade Openness	180
5.3	Summ	hary	181
CON	CLUSI	ON	183
6.1	Introd	uction	183
6.2	Summ	nary of Research Findings	184
	6.2.1	Technical Efficiency of Container Ports	184
	6.2.2	Effect of Exogenous Factors on the Efficiency of Container Ports	186

	of Container Ports	186
6.3	Research Contribution	188
6.4	Challenges, Limitations and Directions for Future Research	190
6.5	Summary	192

# REFERENCES

6

193

# LIST OF TABLES

TA	BL	Æ	Ν	0	•
----	----	---	---	---	---

# TITLE

# PAGE

1.1	Top 20 Container Terminals and their Throughput	3
2.1	Basic Port Administration/Operation Modes	20
2.2	Classification of Port Asset	23
2.3	Sizes of Modern Container Ships and the Requirements for STS Cranes	26
2.4	Summary of Literature on Efficiency Analysis of Ports: Non-parametric Approach	35
2.5	Summary of Literature on Efficiency Analysis of Ports: Parametric Approach	39
2.6	Characteristic of DEA and SFA	46
2.7	Results of the Exogenous Factors Influence in Existing Studies	71
3.1	Description of Input and Output Variables	100
3.2	Description of Exogenous Factors	101
3.3	Sampling Container Ports (DMUs)	107
3.4	Chi-Square Critical Values for Evaluating Mahalanobis Distance Values	118
3.5	Durbin–Watson Statistics Table	122
3.6	Example of Critical Values of T for 95% Confidence Level	124
4.1	Data of Inputs and Output Variables of the Middle Eastern Container Ports in Year 2012	129
4.2	Questions and Answers Prior to DEA Analysis	131
4.3	Correlation between Input and Output Variables	132
4.4	Summary of Descriptive Statistics of Container Ports Dataset	133
4.5	Efficiency Scores using DEA-CCRI Cross-Sectional	134
4.6	Summary of DEA-CCRI	135

4.7	Relationship between Efficiency and Scale of Production TEU	139
4.8	Summary of Efficient and Inefficient Terminals Categories by TEU	140
4.9	Correlation between Efficiency and Terminal Size	141
4.10	DEA-CCRI Results and Slack Variable Analysis for Container Ports Identified as Inefficient	149
5.1	Data of Exogenous Factors	154
5.2	Chi-Square Critical Values for Evaluating Mahalanobis Distance Values	156
5.3	Outliers and Influential Cases Statistics	157
5.4	The Variation in Predictors	158
5.5	Collinearity Statistics	159
5.6	Correlation between Predictors	159
5.7	Shapiro-Wilk Test of Normality	160
5.8	Critical Values of Durbin–Watson Statistics	163
5.9	Descriptive Statistics	164
5.10	Correlations between Independent and Dependent Variables	165
5.11	Model Summary	167
5.12	ANOVA	168
5.13	Critical Values of the F-distribution	168
5.14	Coefficients	170
5.15	Correlation between Efficiency Scores and LSC	173
5.16	Data of Port Selection Criteria for Liner Shipping	177
5.17	Correlation between LSC and Port Selection Criteria	178

# LIST OF FIGURES

FIGURE NO	TITLE

# PAGE

1.1	Movements of Containers between Maritime and Inland	4
1.2	Maritime Shipping Routes and Passages	8
1.3	Interregional Container Flows, 2011 (Thousands of TEUs)	9
1.4	Structure of the Thesis	17
2.1	Research Literature Review Framework	19
2.2	Allocations of Cost in Different Port Management Modes	22
2.3	Main System in Container Terminal	24
2.4	Lifting Capabilities of Modern STS Cranes	25
2.5	Main Cranes and Handling Equipment used in the Yard	27
2.6	Decision Making Units Production	28
2.7	Structure of Input Variables to Measure Efficiency of Container Port	61
2.8	Structure of Output Variables to Measure Efficiency of Container Port	65
2.9	Exogenous Factors Used in the Existing Literature	70
2.10	Efficiency Frontier of the DEA-CCR Model	87
2.11	Some Possible Regression Lines for the Data	90
2.12	Determination of Fitting Error, e, from a Regression Line	91
3.1	Research Methodology Framework	97
3.2	Operational Variables of Container Terminals	100
3.3	Components of Liner Shipping Connectivity Index	102
3.4	Sample Study of Middle East Region Container Ports	106
3.5	Questions Prior to DEA Analysis	108
3.6	Flow Process of DEA-CCRI Model and Slack Variable Analysis	113
3.7	Independent and Dependent Factors of Regression Model	115

3.8	Assumptions of Regression	117
3.9	Flow Process of Regression Analysis	124
4.1	DEA-CCRI Results and Interpretation Framework	128
4.2	Ranking of the Middle Eastern Container Ports Throughput in 2012	130
4.3	Efficiency Scores of Container Ports in Middle Eastern Region	134
4.4	Stem and Leaf and Box-Plot Figure of DEA-CCRI	
	Efficiency Scores	136
4.5	Return to Scale	138
4.6	Trend Line of the Relationship between Efficiency and Production Scale	139
4.7	Scatterplot of Efficiency Versus total Container Throughput	140
4.8	Relationship between Efficiency and Container Port Size	142
5.1	OLS Regression Results and Interpretation Framework	153
5.2	Q-Q Plots for Normality Test of Data	161
5.3	Normality of Distributed Residual	162
5.4	Linearity	162
5.5	Trend of the Relationship between Efficiency Scores and LSC	174
5.6	Relationship between Efficiency and LSC Components	176
5.7	Port Selection Criteria for Liner Shipping	177

# LIST OF ABBREVIATIONS

AE	-	Allocative Efficiency
AGV	-	Automated Guided Vehicles
ASC	-	Automated Stacking Crane
BCC	-	Banker, Charnes, Cooper
CCR	-	Charnes, Cooper, Rhodes
CCRI	-	CCR Input-oriented
CRS	-	Constant Return to Scale
DEA	-	Data Envelopment Analysis
DMU	-	Decision Making Unit
DPW	-	Dubai Ports World
DRS	-	Decreasing Return to Scale
EE	-	Economic Efficiency
ESCWA	-	United Nations' Economic and Social Commission for Western Asia
FDH	-	Free Disposal Hull
FEU	-	Forty Feet Equivalent Unite
GDP	-	Gross Domestic Product
IPMB	-	International Port Management Beirut
IRS	-	Increasing Return to Scale
JOC	-	Journal of Commerce
Lo/Lo	-	Lift-on/Lift-off Ship
LP	-	Linear Programming
LPI	-	Logistics Performance Index
LPMA	-	Logistics and Port Management Americas
LSC	-	Liner Shipping Connectivity
LSCI	-	Liner Shipping Connectivity Index
MENA	-	Middle East and North Africa

OLS	-	Ordinary Least Squares
PPPL	-	Portia Peel Ports Limited
QC	-	Quay Crane
Q-Q	-	Quantile - Quantile plot
RMG	-	Rail Mounted Gantry Crane
Ro/Ro	-	Roll-on/Roll-off Ship
RTG	-	Rubber Tire Gantry Crane
SBM	-	Scale Efficiency
SFA	-	Stochastic Frontier Analysis
SPSS	-	Statistical Package for the Social Sciences
STS	-	Ship to Shore Cranes
SVA	-	Slack Variable Analysis
S-W	-	Shapiro-Wilk normality test
TE	-	Technical Efficiency
TEU	-	Twenty Feet Equivalent Unite
TPM	-	Total Productive Maintenance
UA	-	Unit of Assessment
UNCTAD	-	United Nations Conference on Trade and Development
VIF	-	Variance Inflation Factor
WTO	-	World Trade Organization

### **CHAPTER 1**

#### **INTRODUCTION**

#### 1.1 Introduction

The emergence of containerization as an important transportation tool in shipping has witnessed a radical transformation in the last decades (Suárez-Alemán et al., 2016). Although containerization has been in existence since 1950s, its impact on global trade patterns and manufacturing techniques came to fore in the 1990s (Rodrigue et al., 2013). Container ports serve as an important interface between inland and maritime transport. They are equally play a significant role in the country's trade increase and economic growth. Since container ports serve, as engine of growth both local and international, their efficiency evaluation has become important to stakeholders in the maritime industry. This section provides background information on container port industry, their efficiency evaluation, and the position Middle East occupies in the global maritime sector.

#### **1.1.1 Container Port Industry**

Globalisation has led to increasing geographical scale of political, social and economic relations (Wang *et al.*, 2005). Importing and exporting through international trade represents a fundamental aspect of globalisation (Janelle and

Beuthe, 1997). The globalisation of the world economy has increased the importance of transportation (Cullinane and Wang, 2010). Hoffmann and Kumar (2010), noted that transportation is an essential tool for the movement of imported and exported merchandise. In particular, maritime transport, because over 80 per cent of goods traded on the world market are seaborne (UNCTAD, 2013). Specifically, container transport plays a significant role in the process, because of its economic and technical advantages over the traditional ways of transportation (Cullinane *et al.*, 2005b). For instance, since the mid-20th century, containerization has decreased the transportation cost of international trade (Levinson, 2008). The reduction in transportation cost as a result of containerization has made movement of goods more efficient and automated (Liu, 2010).

In the last few decades, container trade has increased considerably to represent about 17 percent of the global seaborne trade (UNCTAD, 2012). In fact, global container trade has steadily increased over the years. For instance, in 2010 the container throughput in all the world's container ports was 531.4 million TEUs (Twenty-Feet-Equivalent-Units), which is higher than previous year by an estimated 13.3% (UNCTAD, 2011). Then, in 2011 the throughput increased by 5.9% to 572.8 million TEUs (UNCTAD, 2012). It increased by an estimated 3.8% to 601.8 million TEUs in 2012 (UNCTAD, 2013) and by 5.6% to 651.1 million TEUs, in 2013 (UNCTAD, 2014).

The top 20 container terminals by container throughput TEUs during 2011-2013 are presented in Table 1.1. These container terminals represent about 46 percent of the world's container throughput TEUs in year 2013. The table contains 15 container terminals from developing economies that are located in Asia. The remaining container terminals are from developed economies, three located in Europe and two in North America. The top 10 container terminals are located in Asia and one of such is Dubai in the Middle East region.

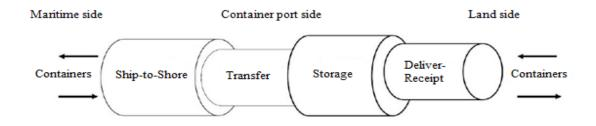
	Contain	er Throughpu	Percentage	Percentage	
Port Name	2011	2012	2013	change 2012-2011	change 2013-2012
Shanghai	31 700 000	32 529 000	36 617 000	2.62	12.57
Singapore	29 937 700	31 649 400	32 600 000	5.72	3.00
Shenzhen	22 569 800	22 940 130	23 279 000	1.64	1.48
Hong Kong	24 384 000	23 117 000	22 352 000	-5.20	-3.31
Busan	16 184 706	17 046 177	17 686 000	5.32	3.75
Ningbo	14 686 200	15 670 000	17 351 000	6.70	10.73
Qingdao	13 020 000	14 503 000	15 520 000	11.39	7.01
Guangzhou	14 400 000	14 743 600	15 309 000	2.39	3.83
Dubai	13 000 000	13 270 000	13 641 000	2.08	2.80
Tianjin	11 500 000	12 300 000	13 000 000	6.96	5.69
Rotterdam	11 876 921	11 865 916	11 621 000	-0.09	-2.06
Port Klang	9 603 926	10 001 495	10 350 000	4.14	3.48
Dalian	6 400 000	8 064 000	10 015 000	26.00	24.19
Kaohsiung	9 636 289	9 781 221	9 938 000	1.50	1.60
Hamburg	9 014 165	8 863 896	9 258 000	-1.67	4.45
Long Beach	6 061 099	6 045 662	8 730 000	-0.25	44.40
Antwerp	8 664 243	8 635 169	8 578 000	-0.34	-0.66
Xiamen	6 460 700	7 201 700	8 008 000	11.47	11.20
Los Angeles	7 940 511	8 077 714	7 869 000	1.73	-2.58
Tanjung Pelepas	7 500 000	7 700 000	7 628 000	2.67	-0.94
Total top 20	274 540 260	284 005 080	299 350 000	3.45	5.40

**Table 1.1:** Top 20 Container Terminals and their Throughput

Source: (UNCTAD, 2014)

Containerized trade has not only increased at the cost of share of break-bulk cargo that are transferred by other methods of transport, but also growth in international trade (UNCTAD, 2012). Numerous container ports therefore, have adapted to this changing pattern of trade through conducting infrastructure improvement programs to raise their market share of containerized cargo and successfully engage in international trade.

Standing at the crucial interface of maritime and inland transportation, container ports are crucial connections between different transportation modes, as shown in Figure 1.1. They play vital role in container transportation procedure (Cullinane and Wang, 2006b). Thus, the importance of container port and its production abilities cannot be ignored (Wang *et al.*, 2003).



Source: (Vacca et al., 2010)

Figure 1.1 Movements of Containers between Maritime and Inland

Since much of the global trade are through the sea, the economic significance of container ports have gained prominence over the years. Container ports play a fundamental economic role for countries. Container ports contribute to the development of the countries through increasing traffic lines, generate national income through duty fees at port, and creation of jobs (Infante and Gutiérrez, 2013).

Furthermore, through higher container trade volumes, government can also generate more revenue from collection of tax which in turn increase the country's GDP (UNCTAD, 2012). Therefore, increased throughput of container port would increase revenue of ports via port dues and handling fees for containers. Going by the current outlook and increasing globalization of economies, there is need for higher efficiency from all actors in the transport sector, especially container ports (Bergantino *et al.*, 2013). Thus, improvements in container port efficiency is has become necessary (Vacca *et al.*, 2010).

#### **1.1.2** Importance of Container Port's Efficiency

Optimizing port efficiency enhances the access of a country to global markets, leading to growth in trade and consequently higher income (Infante and Gutiérrez, 2013). According to UNCTAD (2014), increased efficiency could increase port's revenue and increase the country's GDP. Liu (2008), noted that efficiency of ports serve as an important index of economic development of a country. In addition,

an efficient operational system significantly help in making the best use of container port resources and infrastructure (Vacca *et al.*, 2010). The international flow of merchandise could be enhanced through increased efficiency of cargo handling within ports (UNCTAD, 2010a). Wilson *et al.* (2003), explored the importance of port efficiency and found that enhancement in efficiency yields the greatest growths in the flow of trade. Improvement in port efficiency could decrease costs of transaction and enhance competitiveness of exports of a country, which in the long term boost economic growth, create more jobs and general welfare (Kent and Fox, 2004). The results of increased trade include higher level of peace, security, health and living standards (UNCTAD, 2012). In addition, UNCTAD (2013) indicated that high level of port efficiency can perform to decrease the costs of transport and help enhance the competitiveness of a country.

Competition is one of the most important concepts in the market structure of the container port industry (Wang *et al.*, 2005). Increased competition between container ports greatly enhance the container throughput volumes (UNCTAD, 2012), which leads to increase in a country's economy. In the one hand, competition would bring about increased sense of responsibility from staff, promote innovation, free a port from bureaucracy and promote high efficiency (Cullinane *et al.*, 2005a). According to World Bank (2007) report, competition between ports operators has led to improvements in port efficiency. Intensive competition between ports worldwide has made container ports efficiency a key issue for operators (Liu, 2010).

On the other hand, Hyuksoo and Sangkyun (2015) observed that efficiency of container port could be regarded as one of the important components to improving port competitiveness. The level of efficiency in container ports largely influence the countries competitiveness as the ports represent a primary link in transport chain (Infante and Gutiérrez, 2013). In addition, Trujillo *et al.* (2013) noted that improving competitiveness can be achieved through improving the port efficiency, decrease in the costs of port service and making higher level of services in terms of time and quality. Past studies by Anderson *et al.* (2008); Luo *et al.* (2012); Song (2002); Tongzon and Heng (2005); Yap and Lam (2006); Yuen *et al.* (2013) have shown that efficiency plays a major role in container port competition. With regard to above

discussion, competition and efficiency are related to each other in that, increased efficiency could lead to improve the competitiveness that lead to better chances among competing ports, in the same time competition between container ports promote high level of efficiency.

According to UNCTAD (2012) increased competition between container ports, exporters, importers, and transport operators could lead to lower transport costs. Infante and Gutiérrez (2013), affirmed that efficiency could lead to reduction in the prices of export, favoring the international market products competitiveness. However, Micco and Pérez (2001) noted that efficiency of port can impact the costs of transport and that distance to a shipper's export market could be increased by 60% as a result of port inefficiency. In addition, Sánchez *et al.* (2003) found that more efficient ports are clearly associated with lower freight costs. The costs of exporting and importing merchandise could be affected by inefficient port and this has a negative influence on the competitiveness of a nation (Infante and Gutiérrez, 2013). The authors suggested a thorough redefinition of operations and procedures in an inefficient port to address the challenge.

Port costs constitute approximately 8–12% of total costs of transport from the origin of product to destination (Kent and Fox, 2004). Shippers who consider costs of port as a controllable costs in the logistics chain, build partly the decisions of shipping according to these costs (Tongzon, 2009). Bergantino *et al.* (2013), mentioned that costs of port are an agent for efficiency of port, and then efficiency of port affects shipper's choice of markets. Indeed, ports with efficient operations can help to decrease the costs of transport via enabling merchandises to get to and from markets in a more cost-effective way and timely manner (UNCTAD, 2013).

Existing literature is replete with studies that show how inefficiencies in transportation could influence cost of transport, development, and trade success. For example, Hummels (1999, 2001) reported the effect of high cost of transport on development, and Henderson *et al.* (2001) showed in their study how cost of transport affect trade and welfare. In another study, Limao and Venables (2001)

reported that raising costs of transport by 10% could decrease trade volume by 20%. Annual growth of economy could slow by 0.5% if the shipping costs is doubled (Radelet and Sachs, 1998).

Against this backdrop, improving efficiency of container ports remain a high priority issue for countries. Container port managements, therefore, have largely been under pressure to increase efficiency by making sure that services provided are on a globally competitive base. In this context, measuring the efficiency of container port and its evolution becomes pivotal. The evaluation of efficiency is a mission that should play a significant role in ports management in order to enhance success and evolution in commercial activities among nations (Infante and Gutiérrez, 2013). Consequently, observing and comparing one port with other ports in terms of their efficiency has become a fundamental part of microeconomic reform programmes in most of the countries (Jiang and Li, 2009).

Indeed, improvement in efficiency is needed in developing countries where logistics costs and dwell time are still high. According to Arvis *et al.* (2014) report, the necessity to decrease the costs of logistics is more important in developing countries that face much higher trade costs when compared to developed countries. In ports with efficient logistics, dwell time could be two or three days, however, in developing countries such as Asia, North Africa, the Middle East, and Latin America, it is seven days or more (Arvis *et al.*, 2012). Port efficiency, therefore, should be a matter of interest to developing countries (UNCTAD, 2013).

#### **1.1.3** Importance of the Middle Eastern Region in the Maritime Sector

Distance from primary international maritime trade routes represents a significant advantage to access international markets, which indicates to the significance of geographical location of a region. In fact, ports that are close to the international maritime trade routes are more attractive for the world shippers in their

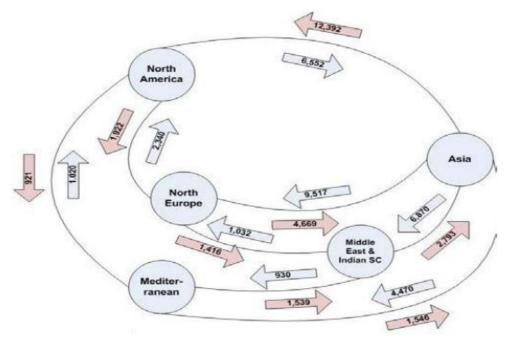
attempt to save time and reduce transport cost, than the long distant ports (Niavis and Tsekeris, 2012). Primary shipping routes are those supporting the most significant commercial shipping flows servicing major markets; while secondary shipping routes are mainly connectors between smaller markets (Rodrigue *et al.*, 2013). Classification of maritime passages are into two main categories: primary and secondary passages as shown in Figure 1.2. Primary passages are the most significant because without them, there would be lack of marine shipping alternatives and this would earnestly constrain worldwide trade. On the other hand, secondary passages support marine routes which have alternatives, however would still involve a remarkable turn (Rodrigue *et al.*, 2013). Among primary passages, those located in the Middle Eastern region which include: the Suez Canal, the Strait of Hormuz, and the Strait of Bab El-Mandab, which serve as key locations in the global trade of goods and commodities. Secondary passages include: for example, the Magellan Passage, the Dover Strait, the Sunda Strait and the Taiwan Strait.



Source: (Rodrigue et al., 2013)

Figure 1.2 Maritime Shipping Routes and Passages

The waterway of the Middle East region is among the most important in the world as shown in Figure 1.2. This region is regarded as the mid of cord, which links East side and West side of world via marine routes (Al-Eraqi *et al.*, 2010). The Middle East countries lie inside the major East–West maritime trade routes, as shown in Figure 1.3. These routes link the three economic regions Asia, Europe and North America (UNCTAD, 2014).



Source: (UNCTAD, 2014)

Figure 1.3 Interregional Container Flows, 2011 (Thousands of TEUs)

The container ports of the Middle Eastern region are located at a critical geographic position in the international marine trade route linking East and West. The Middle East's container ports are regarded as the centre ports, at which merchandise transported from Europe and far East/Australia and vice versa are interchanged and transshipped to the countries in the Middle East (Al-Eraqi *et al.*, 2010). The strategic location of the region's ports has encouraged ships to conduct short calls among them for merchandise exchange. For example, shipping lines operating along Asia/America East Coast route, Asia/Mediterranean route, and Asia/Europe route (Al-Eraqi *et al.*, 2008). Thus, the efficiency evaluation and measurement of the container ports located in the Middle East region has become necessary.

### **1.2 Problem Statement**

Despite increasing number of studies conducted on the efficiency of container ports, exogenous factors that are beyond the control of port management have attracted little attention from researchers. Most of the existing studies focused on measuring efficiency using internal (operational) variables. Consequently, there is no linking between container port technical efficiency and the exogenous factors. In addition, most of the studies have focused mainly on container ports located in European region, with only few dealing with some Asian countries.

None of these studies so far has examined the influence of exogenous factors on the technical efficiency of container ports in developing countries such as those of the Middle Eastern region, located in a critical geographic position in the international maritime trade route between East and West. Their findings therefore have limited application and benefits to these countries. This is because these countries differ in terms of geographical position, economic level, and political issues. Evidence of a rigorous study on port efficiency of Middle Eastern region is scanty, despite its importance in the global supply chain network. The few available studies focused mostly on multipurpose ports, none has so far focused on container ports.

Since efficiency of container ports is an important indicator of a country's economic development and competitiveness. Therefore, monitoring and comparing one container port with other in terms of efficiency should become an essential part of container ports reform programmes in developing countries. It is obvious that performance level of container ports located in developing countries is low, with higher dwell time and cost when compared to developed countries. Thus, understanding the factors that influence container port efficiency becomes necessary for port authorities and operators.

Any evaluation procedure of container port efficiency therefore should take into account the role of exogenous factors; container port efficiency can be improved when the factors and their significance are determined. Therefore, this thesis aims at examining critically the internal and external (exogenous) factors that affect container port efficiency in the Middle East region.

### **1.3** Research Aim and Objectives

The aim of the study is to determine and evaluate the influence of exogenous factors on the efficiency of container ports in the Middle Eastern region. In order to achieve the research aim, the following are the objectives:

- 1. To measure the technical efficiency of container ports.
- 2. To determine the relationship between the exogenous factors and technical efficiency of container ports.
- 3. To identify the significance and non-significance of the factors.

#### **1.4 Research Questions**

To address these objectives, the following are the research questions:

- 1. Which container port(s) are relatively efficient or inefficient?
- 2. To what extent could inefficient container ports be improved to become efficient?
- 3. What is the relationship between the exogenous factors and the technical efficiency of container ports?
- 4. What are the significant and non-significant factors?
  - 4.1 Is there a significant relationship between liner shipping connectivity and efficiency of container port?
  - 4.2 Is there a significant relationship between the efficiency of customs and border procedures and efficiency of container port?

4.3 Is there a significant relationship between trade openness and efficiency of container port?

#### 1.5 Research Scope

This research is limited to container ports in the Middle Eastern region. It focuses on container ports only due to their homogeneity, as they specialize in handling container only. It covers twelve container ports from twelve countries in the region. These container ports are Jebel Ali in Emirates, Jeddah Islamic in Saudi Arabia, Salalah in Oman, Ambarli in Turkey, Suez Canal in Egypt, Shahid Rajaee in Iran, Haifa in Israel, Beirut in Lebanon, Aqaba in Jordan, Khalifa Bin Salman in Bahrain, Lattakiah in Syria, and Aden in Yemen.

#### 1.6 Research Methodology

To achieve the research's objectives, two-stage methodological analysis was adopted. In the first stage, Data Envelopment Analysis (DEA) approach was used to measure the technical efficiency of individual decision-making units (DMUs) within a group. The most efficient DMUs represent the efficient frontier of the group relative to which the efficiencies of the remaining DMUs are measured. In addition, slack variable analysis (SVA) was used to provide a reference set of specific recommendations for each inefficient container port. This stage applied efficiency measurements rules suggested by Cook *et al.* (2014) who outlined a number of rules regarding the use of DEA approach. These rules contain model orientation, input and output variables selection and the number of inputs and outputs to use versus the number of DMUs. This stage, therefore, achieved the research objective 1, and answered the research questions 1 and 2. In this stage, MATLAB R2013a software with DEA-CCRI toolkit was used and the result validated by DEA frontier with Excel solver version 2010 (<u>http://www.deafrontier.net/deafree.html</u>) to measure the technical efficiency of container ports.

In the second stage, the main interest is to discover which exogenous factors influence the container port efficiency. Therefore, the second stage seeks to relate such efficiency scores from the first stage for a given group of DMUs to a number of exogenous factors that may influence the level of efficiency. Therefore, Ordinary Least Squares (OLS) regression approach was used to examine the influence of exogenous factors on the efficiency of container ports that derived from the first stage. This stage, therefore, achieved the research objectives 2 and 3, and answered the research questions 3 and 4. In this stage, Statistical Package for the Social Sciences (SPSS) version 20 was used for the analysis in order to identify the significant and non-significant exogenous factors that influence container port efficiency.

#### **1.7** Research Significance

Container ports constitute a key element of trade and growth of a country's economy. The enhancement of efficiency is critical for facilitating the role of container ports as drivers of economic success in the competitive environment. As competition for control of movement of commodities in the world market increases among container ports, efficiency in the ports has become necessary for port operators. Thus, conducting research to evaluate the efficiency and the driving factors that determine efficiency among the various container ports in the Middle Eastern region becomes imperative. The efficiency evaluation and the factors identify could help the port authorities and operators to know areas of strength and weakness, recognize the risks and opportunities that are likely to exist within the competitive environment and adopt appropriate response measures. It is important that the container ports authority and operators should conduct yearly comprehensive efficiency evaluations. This will not only support the management of container ports in the stress of international competition, but also act as a

basis for decision-making with respect to enhancement in port efficiency. In addition, the research provides a new frontier of knowledge on container port efficiency in the Middle East region where such a study is scanty.

#### **1.8 Research Limitation**

In conducting a research of this magnitude, time and funding are some of the major constraints researchers' face, which may put constraint in terms of data size to be used. In fact, most of previous studies that have been conducted on port efficiency were funded and supported by governments, ministry of transport, World Bank and some other international or national organisations. However, the present study was not funded or supported by any government or organization, hence, the data used were limited in terms of sample size and detailed data. Notwithstanding, the data collected and sample size used were adequate for the purpose of this study.

Another limitation is the non-availability of comprehensive data on port operations and management among the countries in the Middle East region were the study was conducted. This is one of the problems facing most developing nations with weak political and economic institutions. In addition, data of such nature are commercially and politically classified (confidential) by some governments, so researchers find it difficult assessing them.

#### **1.9** Thesis Organization

The thesis is organized into six chapters. The first three chapters provide the background to study, review of existing literature and the methodological approach used in data collection and analysis. The remaining chapters outline the findings of

the study and general conclusion. A brief explanation of each chapter is presented in this section as follows:

Chapter 1 gives background information on the subject matter of the research. It highlights the existing problem and the significance of the research. The aim and objectives of the study were outlined. In addition, the scope of the study was identified and limitations faced.

Chapter 2 reviews the existing literature on port efficiency. In this regard, attention was focused on objectives of existing literature, efficiency measurement methodologies, sampling domain, and variables (i.e. both internal and exogenous) that measure container port efficiency. The two-stage analyses adopted in this study to measure technical efficiency and examine the effect of exogenous factors on efficiency were explained in detail in this chapter. The review done so far in this chapter provides the existing gap in knowledge, which the thesis tries to fill.

Chapter 3 provides the methodological base for the study. Specifically, this chapter highlights the method used for data collection and analysis. The various input and output variables and exogenous factors that were used in estimating container port efficiency were defined. The analytical technique used during the data analysis was equally highlighted.

Chapter 4 covers the first stage of the analysis, which presents the results of analysis on technical efficiency of 12 container ports in the study area applying DEA-CCR input-orientation model over a cross-sectional data. This result addresses the first objective of the study and answers research questions 1 and 2. It provides some specific guidelines on how to improve inefficient container ports in the study area.

Chapter 5 covers the second stage of the analysis, which discusses the influence of exogenous factors by applying ordinary least square (OLS) regression

approach on the technical efficiency of container ports obtained from first stage DEA discussed in Chapter 4. The main focus of this chapter is to achieve research objectives 2 and 3 and give answers to research questions 3 and 4.

Lastly, Chapter 6 concludes the study. The major findings of the study and contributions of the study are summarized. Areas of further research were highlighted and limitations of the study. The general structure of the thesis is shown in Figure 1.4.

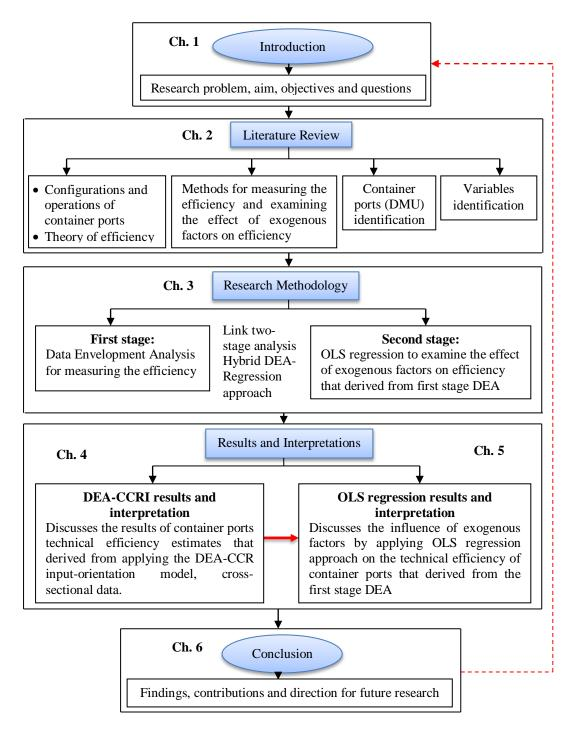


Figure 1.4Structure of the Thesis

#### REFERENCES

- Abbott, M. (2015). Reform and efficiency of New Zealand's airports. *Utilities Policy*, *36*, 1-9.
- Adrian, H. (2011). Openness to Trade: Exports plus imports as a share of GDP, ranked against major Competitors (pp. 1-5). London: BIS.
- Afonso, A., and Aubyn, M. S. (2006). Cross-country efficiency of secondary education provision: A semi-parametric analysis with non-discretionary inputs. *Economic modelling*, 23(3), 476-491.
- Al-Eraqi, A. S., Mustafa, A., and Khader, A. T. (2010). An extended DEA windows analysis: Middle East and East African seaports. *Journal of Economic Studies*, 37(2), 208-218.
- Al-Eraqi, A. S., Mustafa, A., Khader, A. T., and Barros, C. P. (2008). Efficiency of Middle Eastern and East African seaports: application of DEA using window analysis. *European Journal of Scientific Research*, 23(4), 597-612.
- Anderson, C. M., Park, Y.-A., Chang, Y.-T., Yang, C.-H., Lee, T.-W., and Luo, M. (2008). A game-theoretic analysis of competition among container port hubs: the case of Busan and Shanghai 1. *Maritime Policy & Management, 35*(1), 5-26.
- Arvis, J.-F., Mustra, M. A., Ojala, L., Shepherd, B., and Saslavsky, D. (2012).
   *Connecting to compete 2012: Trade logistics in the global economy*.
   Washington, DC 20433, USA: The World Bank.
- Arvis, J.-F., Saslavsky, D., Ojala, L., Shepherd, B., Busch, C., and Raj, A. (2014).
   *Connecting to compete 2014: Trade logistics in the global economy*.
   Washington, DC 20433, USA: The World Bank.
- Asteris, M., Collins, A., and Jones, D. F. (2012). Container port infrastructure in north-west Europe: Policy-level modeling. *Journal of Policy Modeling*, 34(2), 312-324.

- Ataullah, A., and Le, H. (2006). Economic reforms and bank efficiency in developing countries: the case of the Indian banking industry. *Applied Financial Economics*, 16(9), 653-663.
- Banker, R. D., Charnes, A., and Cooper, W. W. (1984). Some models for estimating technical and scale inefficiencies in data envelopment analysis. *Management science*, 30(9), 1078-1092.
- Banker, R. D., and Natarajan, R. (2008). Evaluating contextual variables affecting productivity using data envelopment analysis. *Operations research*, 56(1), 48-58.
- Barros, C. P. (2003). The measurement of efficiency of Portuguese sea port authorities with DEA. International Journal of Transport Economics/Rivista Internazionale de Economia dei Trasporti, 30(3), 335-354.
- Barros, C. P. (2005). Decomposing growth in Portuguese seaports: a frontier cost approach. *Maritime Economics & Logistics*, 7(4), 297-315.
- Barros, C. P. (2006). A benchmark analysis of Italian seaports using data envelopment analysis. *Maritime Economics & Logistics*, 8(4), 347-365.
- Barros, C. P., and Athanassiou, M. (2004). Efficiency in European seaports with DEA: evidence from Greece and Portugal. *Maritime Economics & Logistics*, 6(2), 122-140.
- Bergantino, A. S., Musso, E., and Porcelli, F. (2013). Port management performance and contextual variables: Which relationship? Methodological and empirical issues. *Research in Transportation Business and Management*, 8, 39-49.
- Bichou, K. (2008). A benchmarking study of the impacts of security regulations on container port efficiency. Imperial College London, London, UK.
- Bichou, K. (2012). Linking theory with practice in port performance and benchmarking. *International Journal of Ocean Systems Management*, 1(3-4), 316-338.
- Bichou, K. (2013). An empirical study of the impacts of operating and market conditions on container-port efficiency and benchmarking. *Research in Transportation Economics*, 42(1), 28-37.
- Bichou, K., and Gray, R. (2004). A logistics and supply chain management approach to port performance measurement. *Maritime Policy & Management*, 31(1), 47-67.

- Bonilla, M., Medal, A., Casaus, T., and Sala, R. (2002). The traffic in Spanish ports:
  An efficiency analysis. *International Journal of Transport Economics= Rivista Internazionale de Economia dei Trasporti, 29*(2), 215-230.
- Bowerman, B. L., and O'Connell, R. T. (1990). *Linear statistical models: An applied approach*. Boston: PWS-Kent.
- Bowlin, W. F. (1998). Measuring performance: An introduction to data envelopment analysis (DEA). *The Journal of Cost Analysis*, 15(2), 3-27.
- Carlo, H. J., Vis, I. F. A., and Roodbergen, K. J. (2014). Transport operations in container terminals: Literature overview, trends, research directions and classification scheme. *European Journal of Operational Research*, 236(1), 1-13.
- Case, K. E., Fair, R. C., and Oster, S. M. (2012). *Principles of Economics* (10th ed.). United States of America: Pearson Education.
- Chang, V., and Tovar, B. (2014a). Drivers explaining the inefficiency of Peruvian and Chilean ports terminals. *Transportation Research Part E: Logistics and Transportation Review*, 67(0), 190-203.
- Chang, V., and Tovar, B. (2014b). Efficiency and productivity changes for Peruvian and Chilean ports terminals: A parametric distance functions approach. *Transport Policy*, 31(0), 83-94.
- Chang, Y.-T., Lee, S.-Y., and Tongzon, J. L. (2008). Port selection factors by shipping lines: Different perspectives between trunk liners and feeder service providers. *Marine Policy*, 32(6), 877-885.
- Chao, C.-M., Yu, M.-M., and Wu, H.-N. (2015). An Application of the Dynamic Network DEA Model: The Case of Banks in Taiwan. *Emerging Markets Finance and Trade*, 51(sup1), S133-S151.
- Charnes, A., Cooper, W. W., Lewin, A. Y., and Seiford, L. M. (2013). Data envelopment analysis: Theory, methodology, and applications. New York: Springer Science & Business Media, LLC.
- Charnes, A., Cooper, W. W., and Rhodes, E. (1978). Measuring the efficiency of decision making units. *European journal of operational research*, 2(6), 429-444.
- Cheon, S., Dowall, D. E., and Song, D.-W. (2010). Evaluating impacts of institutional reforms on port efficiency changes: Ownership, corporate structure, and total factor productivity changes of world container ports.

*Transportation Research Part E: Logistics and Transportation Review, 46*(4), 546-561.

- Clark, X., Dollar, D., and Micco, A. (2002). *Maritime transport costs and port efficiency*: World Bank, Development Research Group, Macroeconomics and Growth
- Clark, X., Dollar, D., and Micco, A. (2004). Port efficiency, maritime transport costs, and bilateral trade. *Journal of development economics*, *75*(2), 417-450.
- Cook, W. D., and Seiford, L. M. (2009). Data envelopment analysis (DEA) Thirty years on. *European Journal of Operational Research*, 192(1), 1-17.
- Cook, W. D., Tone, K., and Zhu, J. (2014). Data envelopment analysis: Prior to choosing a model. *Omega*, 44(0), 1-4.
- Cooper, W. W., Seiford, L. M., and Tone, K. (2006). Introduction to data envelopment analysis and its uses: with DEA-solver software and references. New York: Springer Science & Business Media, Inc.
- Coto-Millan, P., Banos-Pino, J., and Rodriguez-Alvarez, A. (2000). Economic efficiency in Spanish ports: some empirical evidence. *Maritime Policy & Management*, 27(2), 169-174.
- Cullinane, K. (2012). *The Measurement of Port Efficiency*. Paper presented at the Ad Hoc Expert Meeting on Assessing Port Performance, UNCTAD, Palais des Nations Geneva, Switzerland.
- Cullinane, K., Ji, P., and Wang, T.-f. (2005a). The relationship between privatization and DEA estimates of efficiency in the container port industry. *Journal of Economics and Business*, 57(5), 433-462.
- Cullinane, K., and Song, D.-W. (2003). A stochastic frontier model of the productive efficiency of Korean container terminals. *Applied Economics*, *35*(3), 251-267.
- Cullinane, K., and Song, D.-W. (2006). Estimating the relative efficiency of European container ports: a stochastic frontier analysis. *Research in Transportation Economics*, 16(1), 85-115.
- Cullinane, K., Song, D.-W., and Gray, R. (2002). A stochastic frontier model of the efficiency of major container terminals in Asia: assessing the influence of administrative and ownership structures. *Transportation Research Part A: Policy and Practice, 36*(8), 743-762.

- Cullinane, K., Song, D.-W., Ji, P., and Wang, T.-F. (2004). An application of DEA windows analysis to container port production efficiency. *Review of Network Economics*, *3*(2), 184-206.
- Cullinane, K., Song, D.-W., and Wang, T. (2005b). The application of mathematical programming approaches to estimating container port production efficiency. *Journal of Productivity Analysis, 24*(1), 73-92.
- Cullinane, K., and Wang, T.-F. (2006a). Data envelopment analysis (DEA) and improving container port efficiency. *Research in Transportation Economics*, *17*, 517-566.
- Cullinane, K., Wang, T.-F., Song, D.-W., and Ji, P. (2006). The technical efficiency of container ports: comparing data envelopment analysis and stochastic frontier analysis. *Transportation Research Part A: Policy and Practice*, 40(4), 354-374.
- Cullinane, K., and Wang, T. (2010). The efficiency analysis of container port production using DEA panel data approaches. *OR spectrum*, *32*(3), 717-738.
- Cullinane, K. P., and Wang, T.-F. (2006b). The efficiency of European container ports: a cross-sectional data envelopment analysis. *International Journal of Logistics: Research and Applications*, 9(1), 19-31.
- De Borger, B., Kerstens, K., and Costa, A. (2002). Public transit performance: What does one learn from frontier studies? *Transport Reviews*, 22(1), 1-38.
- Demirel, B., Cullinane, K., and Haralambides, H. (2012). Container Terminal Efficiency and Private Sector Participation. *The Blackwell Companion to Maritime Economics*, 28, 571-598.
- Ding, Z.-Y., Jo, G.-S., Wang, Y., and Yeo, G.-T. (2015). The Relative Efficiency of Container Terminals in Small and Medium-Sized Ports in China. *The Asian Journal of Shipping and Logistics*, 31(2), 231-251.
- Dowd, T. J., and Leschine, T. M. (1990). Container terminal productivity: a perspective. *Maritime Policy & Management*, 17(2), 107-112.
- Ducruet, C., Itoh, H., and Merk, O. (2014). Time Efficiency at World Container Ports. Paper presented at the International Transport Forum, Discussion Paper No 8, Paris, France
- Dyson, R. (2000). Performance measurement and data envelopment analysis. OR Insight, 13(4), 3-8.

- Easton, L., Murphy, D. J., and Pearson, J. N. (2002). Purchasing performance evaluation: with data envelopment analysis. *European Journal of Purchasing* & Supply Management, 8(3), 123-134.
- Edwards, S. (1992). Trade orientation, distortions and growth in developing countries. *Journal of Development Economics*, 39(1), 31-57.
- Esmer, S. (2008). Performance Measurements of Container Terminal Operations. DOKUZ EYLÜL ÜNİVERSİTESİ SOSYAL BİLİMLER ENSTİTÜSÜ DERGİ YAYIN KURULU, 238.
- Estache, A., de la Fé, B. T., and Trujillo, L. (2004). Sources of efficiency gains in port reform: a DEA decomposition of a Malmquist TFP index for Mexico. *Utilities policy*, *12*(4), 221-230.
- Estache, A., González, M., and Trujillo, L. (2002). Efficiency gains from port reform and the potential for yardstick competition: lessons from Mexico. *World Development*, 30(4), 545-560.
- Farrell, M. J. (1957). The measurement of productive efficiency. Journal of the Royal Statistical Society. Series A (General), 120(3), 253-290.
- Field, A. (2009). Discovering statistics using SPSS (Third ed.): SAGE Publications.
- Golany, B., and Roll, Y. (1989). An application procedure for DEA. *Omega*, 17(3), 237-250.
- González-Páramo, J. M. (1995). Privatización y eficiencia:¿ es irrelevante la titularidad? *Economistas*, 13(63), 32-43.
- González, M., and Trujillo, L. (2008). Reforms and infrastructure efficiency in Spain's container ports. *Transportation Research Part A: Policy and Practice*, 42(1), 243-257.
- González, M. M., and Trujillo, L. (2009). Efficiency measurement in the port industry: a survey of the empirical evidence. *Journal of Transport Economics* and Policy (JTEP), 43(2), 157-192.
- Gutiérrez, E., Lozano, S., Adenso-Díaz, B., and González-Torre, P. (2015). Efficiency assessment of container operations of shipping agents in Spanish ports. *Maritime Policy & Management*, 42(6), 591-607.
- Hanouz, M. D., Geiger, T., and Doherty, S. (2014). The global enabling trade report 2014. Geneva: World Economic Forum

- He, Z., Sun, L., Wang, Y., and Zhu, C. (2006). Empirical study on efficiency of regional freight logistics in China. *International Journal of Logistics Systems* and Management, 2(3), 302-320.
- Henderson, J. V., Shalizi, Z., and Venables, A. J. (2001). Geography and development. *Journal of Economic Geography*, 1(1), 81-105.
- Hoff, A. (2007). Second stage DEA: Comparison of approaches for modelling the DEA score. *European Journal of Operational Research*, 181(1), 425-435.
- Hoffmann, J., and Kumar, S. (2010). Globalisation–The maritime nexus. In C. T. Grammenos (Ed.), *The handbook of maritime economics and business* (Second ed., pp. 35-64): Lloyd's List
- Hummels, D. (1999). Have international transportation costs declined? University of Chicago, Graduate School of Business, 1-23.
- Hummels, D. (2001). Toward a geography of trade costs. Purdue University, Department of Economics, Krannert School of Management, 1-30.
- Hung, S.-W., Lu, W.-M., and Wang, T.-P. (2010). Benchmarking the operating efficiency of Asia container ports. *European journal of operational research*, 203(3), 706-713.
- Hwang, S.-N., and Kao, T.-L. (2008). Using two-stage DEA to measure managerial efficiency change of non-life insurance companies in Taiwan. *International Journal of Management and Decision Making*, 9(4), 377-401.
- Hyuksoo, C. H. O., and Sangkyun, K. I. M. (2015). Examining Container Port Resources and Environments to Enhance Competitiveness: A Cross-Country Study from Resource-Based and Institutional Perspectives1. *The Asian Journal of Shipping and Logistics*, 31(3), 341-362.
- Infante, Z., and Gutiérrez, A. (2013). Port Efficiency in apec1. *México y la Cuenca del Pacífico*, 41-73.
- Itoh, H. (2002). Effeciency changes at major container ports in Japan: a window application of Data Envelopment Analysis. *Review of urban & regional development studies*, 14(2), 133-152.
- Janelle, D. G., and Beuthe, M. (1997). Globalization and research issues in transportation. *Journal of Transport Geography*, 5(3), 199-206.
- Jemric, I., and Vujcic, B. (2002). Efficiency of banks in Croatia: A DEA approach. *Comparative Economic Studies*, 44(2-3), 169-193.

- Jiang, B., and Li, J. (2009). DEA-based performance measurement of seaports in northeast Asia: Radial and non-radial approach. Asian Journal of Shipping and Logistics, 25(2), 219-236.
- Jiang, J. L., Chew, E. P., Lee, L. H., and Sun, Z. (2012). DEA based on strongly efficient and inefficient frontiers and its application on port efficiency measurement. *OR spectrum*, 34(4), 943-969.
- Johnson, A. L., and Kuosmanen, T. (2012). One-stage and two-stage DEA estimation of the effects of contextual variables. *European Journal of Operational Research*, 220(2), 559-570.
- Ju, S.-M., and Liu, N. (2015). Efficiency and its influencing factors in port enterprises: empirical evidence from Chinese port-listed companies. *Maritime Policy & Management*, 42(6), 571-590.
- Kamble, S. S., Raoot, A. D., and Khanapuri, V. B. (2010). Improving port efficiency: a comparative study of selected ports in India. *International Journal of Shipping and Transport Logistics*, 2(4), 444-470.
- Kent, P., and Ashar, A. (2010). Indicators for port concession contracts and regulation: the Colombian case. *International Association of Maritime Economics (IAME)*, 1-15.
- Kent, P. E., and Fox, A. (2004). The broad economic impact of port inefficiency: A comparative study of two ports. United States Agency for International Development (USAID), 1-28.
- Kleinsorge, I. K., and Karney, D. F. (1992). Management of nursing homes using data envelopment analysis. *Socio-Economic Planning Sciences*, 26(1), 57-71.
- Kuah, C. T., Wong, K. Y., and Behrouzi, F. (2010). A review on data envelopment analysis (DEA). Paper presented at the Mathematical/Analytical Modelling and Computer Simulation (AMS), 2010 Fourth Asia International Conference, 168-173.
- Le-Griffin, H. D., and Murphy, M. (2006). *Container terminal productivity: Experiences at the ports of Los Angeles and Long Beach.* Paper presented at the NUF Conference, 1-21.
- Levinson, M. (2008). Freight pain: the rise and fall of globalization. *Foreign Affairs*, 87(6), 133-140.
- Limao, N., and Venables, A. J. (2001). Infrastructure, geographical disadvantage, transport costs, and trade. *The World Bank Economic Review*, *15*(3), 451-479.

- Lin, L.-C., and Tseng, L.-A. (2005). Application of DEA and SFA on the measurement of operating efficiencies for 27 international container ports. Paper presented at the Eastern Asia Society for Transportation Studies, 592-607.
- Lin, L., and Tseng, C. (2007). Operational performance evaluation of major container ports in the Asia-Pacific region. *Maritime Policy & Management*, 34(6), 535-551.
- Liu, B.-L., Liu, W.-L., and Cheng, C.-P. (2008). The efficiency of container terminals in mainland China: An application of DEA approach. Paper presented at the Wireless Communications, Networking and Mobile Computing, 2008. WiCOM'08. 4th International Conference, 1-10.
- Liu, C.-C. (2008). Evaluating the operational efficiency of major ports in the Asia-Pacific region using data envelopment analysis. *Applied economics*, 40(13), 1737-1743.
- Liu, Q. (2010). Efficiency analysis of container ports and terminals. University College London (UCL), Centre for Transport Studies, Department of Civil, Environmental and Geomatic Engineering, United Kingdom.
- Liu, Z. (1995). The comparative performance of public and private enterprises: the case of British ports. *Journal of Transport Economics and Policy*, 29(3), 263-274.
- Lu, B., and Wang, X. L. (2013). A comparative study on increasing efficiency of Chinese and Korean major container terminals. Paper presented at the 2nd International Conference on Logistics, Informatics and Service Science, 163-168.
- Luo, M., Liu, L., and Gao, F. (2012). Post-entry container port capacity expansion. *Transportation Research Part B: Methodological*, 46(1), 120-138.
- Lyridis, D. V., and Stamatopoulou, E. (2014). Ports and logistics: an overview of policies and strategies. In *MediTERRA 2014 (english)* (pp. 263-279): Presses de Sciences Po (PFNSP).
- Martinez-Budria, E., Diaz-Armas, R., Navarro-Ibanez, M., and Ravelo-Mesa, T. (1999). A study of the efficiency of Spanish port authorities using data envelopment analysis. *International Journal of Transport Economics / Rivista Internazionale de Economia dei Trasporti, 26*(2), 237-253.

- McDonald, J. (2009). Using least squares and tobit in second stage DEA efficiency analyses. *European Journal of Operational Research*, 197(2), 792-798.
- Medda, F., and Liu, Q. (2013). Determinants and strategies for the development of container terminals. *Journal of Productivity Analysis*, 40(1), 83-98.
- Menard, S. (1995). Applied logistic regression analysis: quantitative applications in the social sciences: Sage university, Thousand Oaks, CA: Sage.
- Micco, A., and Pérez, N. (2001). Maritime transport costs and port efficiency. Paper presented at the Towards Competitiveness: The Institutional Path, Santiago, Chile, 1-50.
- Min, H., and Park, B.-I. (2005). Evaluating the inter-temporal efficiency trends of international container terminals using data envelopment analysis. *International Journal of Integrated Supply Management*, 1(3), 258-277.
- Min, H., and Park, B.-I. (2008). A hybrid Data Envelopment Analysis and simulation methodology for measuring capacity utilisation and throughput efficiency of container terminals. *International journal of logistics systems and management*, 4(6), 650-672.
- Mokhtar, K., and Shah, M. Z. (2013). Efficiency of Operations in Container Terminals: A Frontier Method. European Journal of Business and Management, 5(2), 91-106.
- Munisamy, S., and Jun, O. B. (2013). Efficiency of Latin American Container Seaports using DEA. Paper presented at the Proceedings of 3rd Asia-Pacific Business Research Conference, 25-26
- Munisamy, S., and Singh, G. (2011). Benchmarking the efficiency of Asian container ports. *African journal of business management*, 5(4), 1397-1407.
- Murphy, D. J., Pearson, J. N., and Siferd, S. P. (1996). Evaluating performance of the purchasing department using data envelopment analysis. *Journal of Business Logistics*, 17(2), 77.
- Myers, R. H. (1990). *Classical and modern regression with applications*: PWS-KENT Publishing Company.
- Niavis, S., and Tsekeris, T. (2012). Ranking and causes of inefficiency of container seaports in South-Eastern Europe. *European Transport Research Review*, 4(4), 235-244.

- Notteboom, T., Coeck, C., and Van Den Broeck, J. (2000). Measuring and explaining the relative efficiency of container terminals by means of Bayesian stochastic frontier models. *Maritime Economics & Logistics*, 2(2), 83-106.
- Notteboom, T. E. (2009). Complementarity and substitutability among adjacent gateway ports. *Environment and planning*. *A*, *41*(3), 743.
- Odeck, J., and Bråthen, S. (2012). A meta-analysis of DEA and SFA studies of the technical efficiency of seaports: A comparison of fixed and random-effects regression models. *Transportation Research Part A: Policy and Practice*, 46(10), 1574-1585.
- Pai, D. R. (2012). The US motor carrier industry: estimation of operational efficiency using DEA. International Journal of Logistics Systems and Management, 12(2), 227-245.
- Pallant, J. (2010). SPSS survival manual: A step by step guide to data analysis using SPSS (Third ed.). England: McGraw-Hill International.
- Pallis, A. A., Vitsounis, T. K., De Langen, P. W., and Notteboom, T. E. (2011). Port economics, policy and management: content classification and survey. *Transport Reviews*, 31(4), 445-471.
- Panayides, P. M., Maxoulis, C. N., Wang, T. F., and Ng, K. Y. A. (2009). A critical analysis of DEA applications to seaport economic efficiency measurement. *Transport Reviews*, 29(2), 183-206.
- Park, R.-K., and De, P. (2004). An alternative approach to efficiency measurement of seaports. *Maritime economics & logistics*, 6(1), 53-69.
- Paul, J., and Das, K. (2015). Efficiency of Commercial Banks in India: A Nonparametric study using Data Envelopment Analysis. Asian Journal of Research in Banking and Finance, 5(6), 37-48.
- Pigka-Balanika, V. (2012). *The Impact of Trade Openness on Economic Growth: Evidence in Developing Countries.* Erasmus Universiteit of Rotterdam.
- Polyzos, S., and Niavis, S. (2013). Evaluating port efficiency in the Mediterranean. International Journal of Data Analysis Techniques and Strategies, 5(1), 84-100.
- Pritchett, L. (1996). Measuring outward orientation in LDCs: Can it be done? Journal of Development Economics, 49(2), 307-335.

- Radelet, S., and Sachs, J. D. (1998). *Shipping costs, manufactured exports, and economic growth.* Paper presented at the American Economic Association Meetings, Harvard University, mimeo.
- Razali, N. M., and Wah, Y. B. (2011). Power comparisons of shapiro-wilk, kolmogorov-smirnov, lilliefors and anderson-darling tests. *Journal of statistical modeling and analytics*, 2(1), 21-33.
- Rios, L. R., and Maçada, A. C. G. (2006). Analysing the relative efficiency of container terminals of Mercosur using DEA. *Maritime Economics & Logistics*, 8(4), 331-346.
- Rodrigue, J.-P., Comtois, C., and Slack, B. (2013). *The geography of transport systems* (Third ed.). London and New York: Routledge.
- Rodriguez-Alvarez, A., Tovar, B., and Trujillo, L. (2007). Firm and time varying technical and allocative efficiency: an application to port cargo handling firms. *International Journal of Production Economics*, *109*(1), 149-161.
- Roll, Y., and Hayuth, Y. (1993). Port performance comparison applying data envelopment analysis (DEA). *Maritime Policy and Management*, 20(2), 153-161.
- Sánchez, R. J., Hoffmann, J., Micco, A., Pizzolitto, G. V., Sgut, M., and Wilmsmeier, G. (2003). Port efficiency and international trade: port efficiency as a determinant of maritime transport costs. *Maritime Economics* & Logistics, 5(2), 199-218.
- Sarriera, J. M., Araya, G., Serebrisky, T., Briceño-Garmendía, C., and Schwartz, J. (2013). Benchmarking Container Port Technical Efficiency in Latin America and the Caribbean. *Inter-American Development Bank*, 1-28.
- Savin, N. E., and White, K. J. (1977). The Durbin-Watson Test for Serial Correlation with Extreme Sample Sizes or Many Regressors. *Econometrica*, 45(8), 1989-1996.
- Schøyen, H., and Odeck, J. (2013). The technical efficiency of Norwegian container ports: A comparison to some Nordic and UK container ports using Data Envelopment Analysis (DEA). *Maritime Economics & Logistics*, 15(2), 197-221.
- Secretariat, U. (1999). Technical note: Fourth-generation port. *Ports Newsletter*, 11, 9-10.

- Seiford, L. M., and Zhu, J. (1999). An investigation of returns to scale in data envelopment analysis. *Omega*, 27(1), 1-11.
- Shapiro, S. S., and Wilk, M. B. (1965). An Analysis of Variance Test for Normality (Complete Samples). *Biometrika*, 52(3/4), 591-611.
- Sharma, M. J., and Yu, S. J. (2010). Benchmark optimization and attribute identification for improvement of container terminals. *European Journal of Operational Research*, 201(2), 568-580.
- Shen, Y., Hermans, E., Brijs, T., Wets, G., and Vanhoof, K. (2012). Road safety risk evaluation and target setting using data envelopment analysis and its extensions. Accident Analysis & Prevention, 48, 430-441.
- Simões, P., and Marques, R. (2010). Seaport performance analysis using robust nonparametric efficiency estimators. *Transportation Planning and Technology*, 33(5), 435-451.
- Sinha, D., and Sinha, T. (2002). Openness, investment and economic growth in Asia. *Indian Economic Journal*, 49(4), 90-95.
- Sitorus, B. (2012). *Liner Shipping Connectivity Index*. Paper presented at the Port Logistics Performance Le Havre, France, 1-18.
- So, S., Kim, J., Cho, G., and Kim, D.-K. (2007). Efficiency analysis and ranking of major container ports in Northeast Asia: an application of data envelopment analysis. *International Review of Business Research Papers*, 3(2), 486-503.
- Song, D.-W. (2002). Regional container port competition and co-operation: the case of Hong Kong and South China. *Journal of Transport Geography*, 10(2), 99-110.
- Stensnes, K. (2006). Trade Openness and Economic: Do Institutions Matter ? Norwegian Institute of International Affairs, 702, 1-74.
- Suárez-Alemán, A., Morales Sarriera, J., Serebrisky, T., and Trujillo, L. (2016).
   When it comes to container port efficiency, are all developing regions equal?
   *Transportation Research Part A: Policy and Practice*, 86, 56-77.
- Suarez-Aleman, A., Trujillo, L., and Cullinane, K. (2013). Estimating port efficiency through an alternative methodology: time as an output of port efficiency.
  Paper presented at the International Conference of the International Association of Maritime Economists (IAME), Marseilles, France.
- Tabachnick, B. G., and Fidell, L. S. (2007). Using Multivariate Statistics (fifth ed.).Boston: Allyn & Bacon: Pearson Education Inc.

- Talley, W. K. (2006). Chapter 22 Port Performance: An Economics Perspective. *Research in Transportation Economics*, 17(0), 499-516.
- Thanassoulis, E. (1999). Data envelopment analysis and its use in banking. *Interfaces*, 29(3), 1-13.
- Thanassoulis, E. (2000). DEA and its use in the regulation of water companies. European Journal of Operational Research, 127(1), 1-13.
- Tipi, T., Yildiz, N., Nargeleçekenler, M., and Çetin, B. (2009). Measuring the technical efficiency and determinants of efficiency of rice (Oryza sativa) farms in Marmara region, Turkey. *New Zealand Journal of Crop and Horticultural Science*, 37(2), 121-129.
- Tongzon, J. (2001). Efficiency measurement of selected Australian and other international ports using data envelopment analysis. *Transportation Research Part A: Policy and Practice*, 35(2), 107-122.
- Tongzon, J., and Heng, W. (2005). Port privatization, efficiency and competitiveness: Some empirical evidence from container ports (terminals). *Transportation Research Part A: Policy and Practice*, 39(5), 405-424.
- Tongzon, J. L. (2009). Port choice and freight forwarders. *Transportation Research Part E: Logistics and Transportation Review*, 45(1), 186-195.
- Tovar, B., Jara-Díaz, S., and Trujillo, L. (2007). Econometric estimation of scale and scope economies within the Port Sector: a review. *Maritime Policy & Management*, 34(3), 203-223.
- Tovar, B., Trujillo, L., and Jara-Díaz, S. (2004). Organisation and regulation of the port industry: Europe and Spain. In *Essays on Microeconomics and Industrial Organisation* (pp. 189-207): Springer.
- Trillo Del Pozo, D. (2002). Análisis económico y eficiencia del sector público. Paper presented at the VII Congreso Internacional del CLAD sobre la Reforma del Estado y de la Administración Pública, Portugal 8-11.
- Trujillo, L., González, M. M., and Jiménez, J. L. (2013). An overview on the reform process of African ports. *Utilities Policy*, 25(0), 12-22.
- Turner, H., Windle, R., and Dresner, M. (2004). North American containerport productivity: 1984–1997. Transportation Research Part E: Logistics and Transportation Review, 40(4), 339-356.
- UNCTAD. (2010a). *Review of Maritime Transport*: United Nations Conference on Trade and Development.

- UNCTAD. (2010b). Transport Newsletter No. 46. United Nations Conference on Trade and Development, Geneva, Second Quarter 2010 1-21.
- UNCTAD. (2011). *Review of Maritime Transport*: United Nations Conference on Trade and Development.
- UNCTAD. (2012). *Review of Maritime Transport*: United Nations Conference on Trade and Development.
- UNCTAD. (2013). *Review of Maritime Transport*: United Nations Conference on Trade and Development.
- UNCTAD. (2014). *Review of Maritime Transport*: United Nations Conference on Trade and Development.
- Vacca, I., Salani, M., and Bierlaire, M. (2010). Optimization of operations in container terminals: hierarchical vs integrated approaches. Paper presented at the 10th Swiss Transport Research Conference, 1-15.
- Valdmanis, V. (1992). Sensitivity analysis for DEA models: An empirical example using public vs. NFP hospitals. *Journal of Public Economics*, 48(2), 185-205.
- Valentine, V., and Gray, R. (2001). *The measurement of port efficiency using data envelopment analysis.* Paper presented at the Proceedings of the 9th world conference on transport research, 27.
- Venus Lun, Y., Lai, K. H., and Cheng, T. E. (2009). A descriptive framework for the development and operation of liner shipping networks. *Transport Reviews*, 29(4), 439-457.
- Wacziarg, R. (2001). Measuring the dynamic gains from trade. *The world bank* economic review, 15(3), 393-429.
- Waldo, S. (2007). Efficiency in Swedish public education: competition and voter monitoring. *Education Economics*, 15(2), 231-251.
- Wang, T.-F., and Cullinane, K. (2006). The efficiency of European container terminals and implications for supply chain management. *Maritime Economics & Logistics*, 8(1), 82-99.
- Wang, T.-F., Song, D.-W., and Cullinane, K. (2003). Container port production efficiency: a comparative study of DEA and FDH approaches. *Journal of the eastern asia society for transportation studies*, *5*, 698-713.
- Wang, T., Cullinane, K., and Song, D.-W. (2005). *Container port production and economic efficiency*. New York: Palgrave Macmillan New York.

- Wanke, P. F., Barbastefano, R. G., and Hijjar, M. F. (2011). Determinants of efficiency at major Brazilian port terminals. *Transport Reviews*, 31(5), 653-677.
- Wilmsmeier, G., and Notteboom, T. (2011). Determinants of liner shippping network configuration: a two-region comparison. *GeoJournal*, *76*(3), 213-228.
- Wilson, J. S., Mann, C. L., and Otsuki, T. (2003). Trade facilitation and economic development: a new approach to quantifying the impact. *The World Bank Economic Review*, 17(3), 367-389.
- Wooldridge, J. (2002). Econometric analysis of cross section and panel data.London, England: The MIT Press, Cambridge, Massachusetts
- World Bank. (2007). Port Reform Toolkit (Second ed.). Washington, DC 20433, USA: The World Bank.
- WTO. (2014). World Trade Report 2013: World Trade Organization Publications.
- Wu, J., and Liang, L. (2009). Performances and benchmarks of container ports using data envelopment analysis. *International Journal of Shipping and Transport Logistics*, 1(3), 295-310.
- Wu, J., Yan, H., and Liu, J. (2009). Groups in DEA based cross-evaluation: An application to Asian container ports. *Maritime Policy & Management*, 36(6), 545-558.
- Wu, Y.-C. J., and Goh, M. (2010). Container port efficiency in emerging and more advanced markets. *Transportation Research Part E: Logistics and Transportation Review*, 46(6), 1030-1042.
- Yan, J., Sun, X., and Liu, J. J. (2009). Assessing container operator efficiency with heterogeneous and time-varying production frontiers. *Transportation Research Part B: Methodological*, 43(1), 172-185.
- Yap, W. Y., and Lam, J. S. (2006). Competition dynamics between container ports in East Asia. *Transportation Research Part A: Policy and Practice*, 40(1), 35-51.
- Yap, W. Y., and Notteboom, T. (2011). Dynamics of liner shipping service scheduling and their impact on container port competition. *Maritime Policy & Management*, 38(5), 471-485.
- Yarad, J. A. (1989). Un nuevo esquema de regulación de monopolios naturales: Centro de Estudios públicos.

- Yuen, A. C.-l., Zhang, A., and Cheung, W. (2013). Foreign participation and competition: A way to improve the container port efficiency in China? *Transportation Research Part A: Policy and Practice*, 49(0), 220-231.
- Zhu, J. (2014). *Quantitative models for performance evaluation and benchmarking: data envelopment analysis with spreadsheets* (Third ed. Vol. 213): Springer.